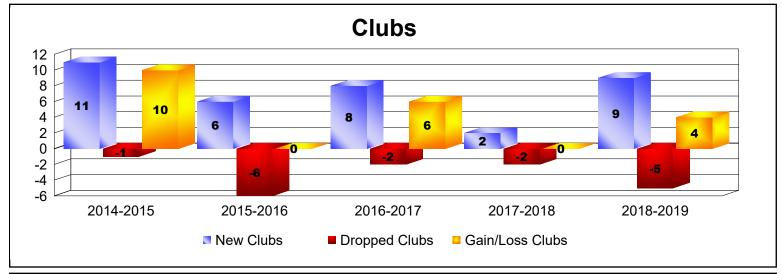
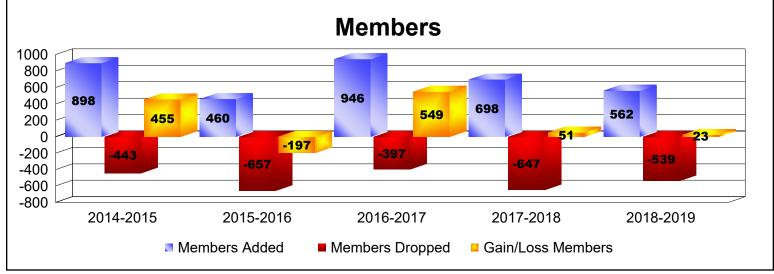
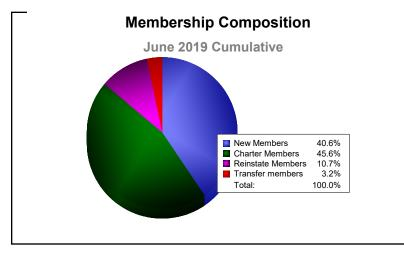
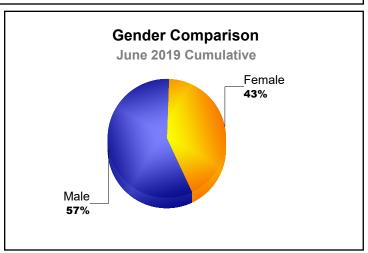
District 321B1 As of June 2019 Cumulative

Year	New Clubs	Dropped Clubs	Gain/ Loss Clubs	New Members	Charter Members	Reinstate Members	Transfer Members	Total Member Added	Total Members Dropped	Gain/ Loss Members
2014-2015	11	-1	10	569	293	25	11	898	-443	455
2015-2016	6	-6	0	266	162	29	3	460	-657	-197
2016-2017	8	-2	6	568	292	65	21	946	-397	549
2017-2018	2	-2	0	485	103	98	12	698	-647	51
2018-2019	9	-5	4	228	256	60	18	562	-539	23
Average	7	-3	4	423	221	55	13	713	-537	176









MBR0065 Page 1 of 1 10/23/2019 1:29:18PM